



# DOORLITE COLLECTION

www.trimlite.com

# "You'll appreciate the quality we build into every door"

If you wish to make a statement, upgrading or installing a new front door is a smart investment that adds curb appeal and value to your home.




Artisan Collection

#### **Our Entry Door System**

- VWD helps you create an entrance that will be the focal point of your home and a true reflection of your character and style
- · Stylish and elegant with a sleek look to fit your lifestyle
- VWD offers a full selection of door glass options such as decorative, obscure, commodity, blinds, or venting choices that suit your taste.

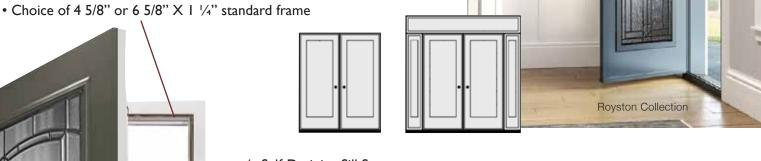






choose your confiduration

Available in single and double door configurations with your choice of side lite and transom combinations.



- 1. Self-Draining Sill System available in 6", 8", or 10" sill depth depending on jamb and sill types
- 2. Jamb 4 5/8" 6 5/8" Wood or Vinyl Wrap
- 3. Ball Bearing Hinges Satin Nickel (standard), Matte Black, or Oil Rubbed Bronze
- 4. Adjustable Sweep: **Bubble-Fin Combination**
- 5. Compression Q-Lon Weatherstripping (with option to Magnetic on top and latch side)
- 6. Corner Seal is compressed
- 7. Insulated Foam Core
- 8. Choice of Wrap or Primed Brickmould





Our exclusive Exterior Colour 10 Year Warranty will give VWD reserves the right to you the confidence of knowing that the decorator finish on your new doors is designed to last! Custom colours are available. Contact your dealer for further informations.





limit or extend our offerings and selections. Kindly check with customer service.

SAME GREAT FEATURES & ACCESSORIES OF OUR STEEL DOOR WITH THE ADDED

warmth of the look and feel of wood

and performance of

#### **EMBOSSED PANELS**

Detailed embossed wood grain textured door

- traditional look with modern technology

The beauty and warmth of wood without the high maintenance

#### Rustic









Premium Fiberglass Door

- Elegant panel designs
- Won't dent, crack, rot or rust
- Low maintenance

Choose the woodgrain and colour that complements your design

express yourself









Please check with customer service for stain colours available





VWD reserves the right to limit or extend our offerings and selections. Kindly check with customer service.






# TABLE OF CONTENTS

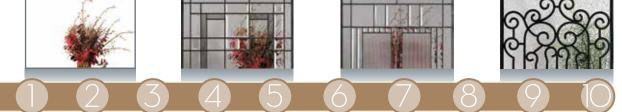
	Privacy Guide		4-5	Lexington	Patina	34-35
	Specifications		6-7	Royston	Patina	36
	Design Guide		8-11	Auburn	Patina	37
4	Eastmont	Patina	12-13	Perimeter	Sandblast	38-39
4	Manhattan	Patina	14	Pinehurst	Forged Iron	40
	Granville	Patina	15	Verona	Forged Iron	41
	Sullivan	Sandblast	16	Riverton	V-Groove	42
	Waterton	Patina	17	Star	Brass and Zinc	43
	Modena	Patina and Zinc	18-19	Retro Series		44-45
	Hollister	Patina	20-21	Solution Series		46-49
	Canterbury	Patina	22-23	Internal Blinds	Raise, Lower and Tilt	50-51
	Adelaide	Patina	24-25	Venting		52-55
	Artisan	Patina	26-27	Clear One Lites	ě	56
	Harlow	Patina	30-31	Internal Grids		57
	Niagara	Brass, Patina and Zinc	32	Mix and Match		58
	Everton	Patina and Zinc	33			

# PRIVACY GUIDE

Trimlite offers an extensive line of designs to choose from and the degree of openness or obscurity varies considerably. To help your decision making process we have photographed each design under controlled circumstances so that you can see the difference. With each picture, we have included a number which represents the 'Privacy Level' for that particular design. This number will be referenced on the individual product page as well. Note: this 'guide' is subjective. It should only be used when comparing Trimlite designs.

B:BRASS FI:FORGED IRON P:PATINA Z:ZINC





**COMPLETELY CLEAR** 

Objects can be clearly seen through the glass from the opposite side.

#### **DIFFUSED/DISTORTED**

Objects are distorted, but can still be detected from the opposite side.

#### **COMPLETELY OPAQUE**

Only light will travel through from the opposite side.



**PRIVACY** 

Modena P18 | P.Z



Niagara P32 | B.P.Z. 7



Perimeter P38



Pinehurst P40 | FI



Riverton P42



Royston P36 | P



Star P43 | B.Z



Sullivan P16



Verona P41 | FI



Waterton P17 | P



Please Note: Due to ongoing product development Trimlite reserves the right to make changes in design, materials and specifications without notice. Please contact your dealer for more information.

Doorlites featured in either smooth (white), woodgrain (stained), or fir (stained) fiberglass doors. Some exceptions apply. Door slabs supplied by Plastpro, inc., a leading manufacturer of fiberglass door products. Contact your dealer for a complete list of Plastpro products available in your area.



# **SPECIFICATIONS**

#### CONSTRUCTION

- Handcrafted, our decorative glass panels stay true to their stained glass roots.
- Our selection of premium art glass and bevels, which makes our designs come to life, are hand cut and fitted. Careful consideration is given to choosing textures, complementing elements are crucial to a design's given appeal.
- Using solid metals, where all of the joints are soldered by hand, ensures the panels will be strong enough to withstand daily use.
- Once assembled, the panel undergoes a thorough cleaning and inspection process. This attention to detail is our assurance of quality to you.

#### **GLASS VARIATION**

Decorative pattern glass is handmade. Through this process, slight imperfections or discolourations are inherent characteristics of all handcrafted glass. Bubbles or seeds, slight surface flaws and subtle variations in textures vary depending on the pattern. Some glass patterns, like Swirl and Drawn, are more likely to have these inclusions. They are not considered defects.



Swirl Glass Detail



Drawn Glass Detail

#### **CAMING OPTIONS**

Hand soldered metals in 3 finishes. See individual product pages for availability.



**Brass Caming**Subtle gloss finish that defines luxury and style.



**Patina Caming**Black satin finish offers
a rustic or antique look to
your home.



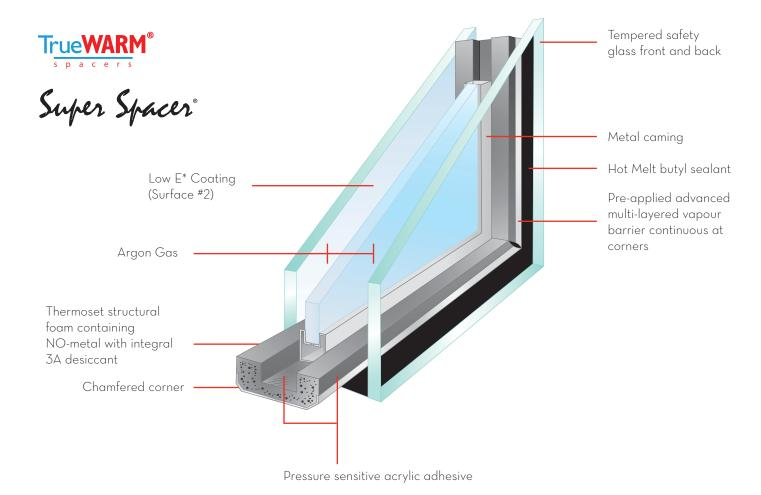
**Zinc Caming**Brushed chrome appearance brings a contemporary look to your entrance.

#### INSULATING SYSTEM

All Trimlite Decorative Doorlites are made with Super Spacer® Cushion Edge™, a flexible, U-shaped, silicone foam tape product used to wrap around and cushion our center decorative panel. Featuring a vapor barrier backing, the product used in combination with Hot Melt butyl, provides a superior Warm-Edge seal.

#### PERFORMANCE FEATURES

- Warm-Edge Benefits: Superior silicone foam insulation, low thermal conductivity
- Silicone Foam Features: Excellent UV resistance and extreme temperature performance
- Dual-Seal Performance: Chamfered corners for increased sealant depth
- Tempered Safety Glass for your piece of mind
- Low E\* with Argon Gas for your comfort



All Trimlite Doorlites are certified by the National Accreditation and Management Institute, Inc. (NAMI).

All Trimlite products are energy tested. Consult your dealer for specific energy ratings.

Warranties: Our products are covered by separate limited warranties. Please contact your dealer for more information.

SuperSpacer®, TrueWarm® and Cushion Edge™ are all registered trademarks of QUANNEX BUILDING PRODUCTS.

\*Our doorlites are available with Low E and Argon. However, some exceptions may apply. Contact your dealer for more details.

#### DESIGN IDEAS | MODERN FARMHOUSE



A balanced blend of modern and rustic, the Modern Farmhouse style continues to be a rising trend. We paired some of our favorite door and glass options that intelligently mix modern and traditional.



#### DESIGN IDEAS | CONTEMPORARY



Contemporary homes reflect the architecture and design of today. They represent smart design and curb appeal. We selected several doors that we believe represent the ethos of now and can be loved forever.



DRS00 with 2203 6-Lite Solution Series Sandblast



DRS00 with 0806 5-Lite Sandblast



DRS00 with 2264 Granville



DRG40 with 2264 Perimeter

#### DESIGN IDEAS | CRAFTSMAN



Craftsman homes emphasize hand-worked touches and beautiful detailing. Popularized at the turn of the 20th Century, it remains a popular design aesthetic. We have recommended several door and glass options that give you the beautiful detailing a craftsman home requires.



DRS2B with 2236 Artisan



DRG29 with 2248 Royston



DRS00 with 2264 Manhattan




DRG40 with 2208 Waterton



DRS3F with 2215 Harlow

#### DESIGN IDEAS | TRADITIONAL



Traditional homes are comforting and classic. Their interiors are calm, orderly and familiar. Everything matches and is consistent. We suggest these doors for completing the look in a traditional home style and décor.



DRS20 with 1842OV Star



DRG29 with 2248 Riverton



DRS40 with 2236 Niagara



DRG29 with 2248 Everton



DRS00 with 2264 Canterbury

# **Eastmont** Eastmont 0836\* 2236\* 0848 2248 0764\* 2264 2215\* 2208\* Patina Glass size: 0764 / 2264 / 0764 Door: Fiberglass DRS2980 NOTE: Transom and custom sidelites are available. Contact your local dealer for more information. \*Available with Solution Series frame. Sidelite: Fiberglass SLS3080 (8 Ft. Entry)

12 TRIMLITE DOORLITES






O764 / 2264 / O764 with Transom



0848 / 2248 / 0848






• Privacy Guide. See pages 4 and 5.

<sup>\*\*</sup> Shown in the Plastpro Shaker 3 panel fiberglass door. Available in 2/8, 2/10 & 3/0 x 6/8.


#### Manhattan







O836 / 2236 / O836 with Transom



Privacy Guide. See pages 4 and 5.



 $<sup>^{*}</sup>$  Shown in the Plastpro Shaker 3 panel fiberglass door. Available in 2/8, 2/10 & 3/0 x 6/8.


### Granville



0848 / 2248 / 0848




0836 / 2236 / 0836

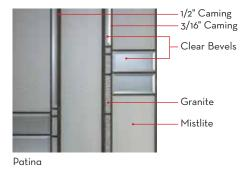


O764 / 2264 / O764 with Transom











Privacy Guide. See pages 4 and 5.

 $<sup>^{*}</sup>$  Shown in the Plastpro Shaker 3 panel fiberglass door. Available in 2/8, 2/10 & 3/0 x 6/8.

# Sullivan







Sullivan	0836*	2236*	0848	2248	0764*	2064	2264		
Sandblast	•	•		•	•	•	•		
NOTE: Transom and custom sidelites are available. Contact your local dealer for more information. *Available with Solution Series frame.									
►——— Sandblast									
Sandblast									

3/4" Clear

PRIVACY

• Privacy Guide. See pages 4 and 5.



 ${\sf Sandblast}$ 

#### Waterton



0848 / 2248 / 0848





0764 / 2208 / 0764



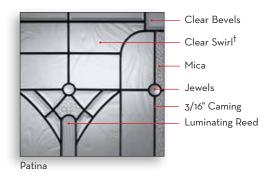
Waterton	0836*	2236*	0848	2248	0764*	2264	2208*
Patina	-		-	-		-	

NOTE: Transom and custom sidelites are available. Contact your local dealer for more information. \*Available with Solution Series frame.



• Privacy Guide. See pages 4 and 5.

<sup>†</sup>Swirl glass often contains small bubbles/surface imperfections. They are not considered defects. See page 6 for more information.




#### Modena





2236 / 2236 Zinc



O764 / 2215 Patina (x3)




2264 / O764 Patina



O848 / 2248 / O848 with Transom Zinc



O764 / 2215\*\* / O764 Patina



 $\ensuremath{^{**}}$  Shown in the Plastro Shaker 3 panel fiberglass door. Available in 2/8, 2/10 & 3/0 x 6/8.




Mainlites and Sidelites are reversible. Simply rotate the insert to create the look that works for you.



• Privacy Guide. See pages 4 and 5.

### Hollister

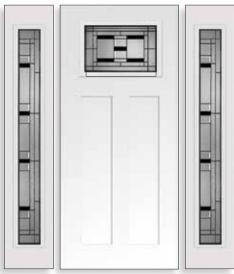








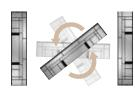
2215\*\*



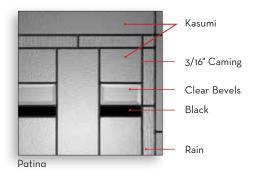
0764 / 2215\* / 0764



O836 / 2236 / O836



Sidelites are reversible. Simply rotate the insert to create the look that works for you.



PRIVACY

• Privacy Guide. See pages 4 and 5.



O848 / 2248 / O848 with Transom

- \* Shown in the Plastpro Shaker 3 panel fiberglass door. Available in 2/8, 2/10 & 3/0 x 6/8.
- \*\* Shown in Plastpro Fir Shaker 3 panel fiberglass door. Available in 2/8, 2/10 & 3/0 x 6/8.

# Canterbury









O836 / 2236 / O836

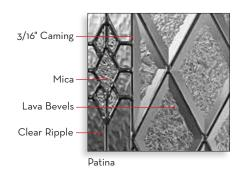
2210C

0848 / 2248 / 0848





\*Shown in Plastpro DRS2O fiberglass door. Only available in  $3/0 \times 6/8$ .



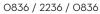


Privacy Guide. See pages 4 and 5.

### Adelaide











2515\* / 0764



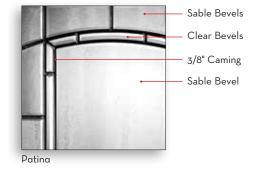
0848 / 2248 / 0848



2210C



O764 / 2264 / O764 with Transom





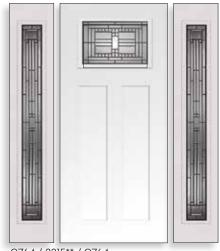
Privacy Guide. See pages 4 and 5.

- $\ensuremath{^*}$  Shown in the Plastpro Craftsman 6 panel fiberglass door. Only available in  $2/10 \& 3/0 \times 6/8$ . Not available in steel. Optional matching Dentil Shelf available.
- \*\* Shown in Plastpro Fir Shaker 3 panel fiberglass door. Available in 2/8, 2/10 & 3/0 x 6/8.

### Artisan









0764 / 2215\*\* / 0764

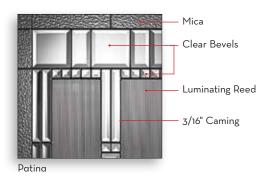


O848 / 2248 / O848 with Transom

- $^{\ast}$  Shown in the Plastpro Craftsman 6 panel fiberglass door. Only available in 2/10 & 3/0 x 6/8. Not available in steel. Optional matching Dentil Shelf available.
- $\ensuremath{^{**}}$  Shown in the Plastpro  $\,$  Shaker 3 panel fiberglass door. Available in 2/8, 2/10 & 3/0 x 6/8.



O880 / 2280 / O880 (8ft entry)





• Privacy Guide. See pages 4 and 5.





▲ Glass: Sandblast 2203 (x6) Door: DRSOO Sidelites: Direct Set Sandblast











0764 / 2515\* / 0764



O764 / 2264 / O764 with Transom

- \* Shown in the Plastpro Craftsman 6 panel fiberglass door. Only available in 2/10 &  $3/0 \times 6/8$ . Not available in steel. Optional matching Dentil Shelf available.
- $\ensuremath{^{**}}$  Shown in the Plastpro Shaker 3 panel fiberglass door. Available in 2/8, 2/10 & 3/0 x 6/8.



Granite 3/8" Caming Clear Bevels Narrow Reed 3/16" Caming Sandblast



Patina

• Privacy Guide. See pages 4 and 5.



### Niagara







O718 Zinc

O764 / \*1842OV / O764 w/Transom Zinc

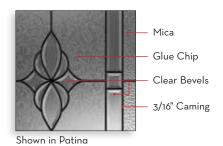




221OSB Patina

O836 / 2236 Brass

\*Shown in Plastpro DRS2O fiberglass door. Only available in  $3/0 \times 6/8$ .



	0718	0836*	2236*	0848	2248	0764*	1842OV	2210SB
Brass								
Patina								
Zinc								

NOTE: Transom and custom sidelites are available. Contact your local dealer for more information. \*Available with Solution Series frame.

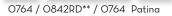


Privacy Guide. See pages 4 and 5.

#### **Everton**









O836 / 2236 / O836 Patina



0848 / 2248 / 0848 Zinc



O764 / 2264 / O764 w/Transom Zinc

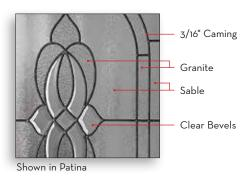
<sup>\*\*</sup>Shown in a steel door. Not available in fiberglass.



• Privacy Guide. See pages 4 and 5.

Everton	0836*	2236*	0848	2248	0764*	2264	842RD	1842OV
Patina	•			•				
Zinc								-

NOTE: Transom and custom sidelites are available. Contact your local dealer for more information. \*Available with Solution Series frame.



<sup>\*</sup>DRS2O only available in  $3/0 \times 6/8$ .

## Lexington





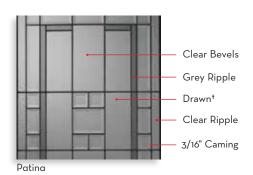















• Privacy Guide. See pages 4 and 5.



O764 / 2515\* / O764 with Transom

- \* Shown in the Plastpro Craftsman 6 panel fiberglass door. Only available in  $2/10 \& 3/0 \times 6/8$ . Not available in steel. Optional matching Dentil Shelf available.
- $\ensuremath{^{**}}$  Shown in Plastpro Fir Shaker 3 panel fiberglass door. Available in 2/8, 2/10 & 3/0 x 6/8.
- <sup>†</sup> Drawn glass often contains surface imperfections. They are not considered defects. See page 6 for more information.

# Royston









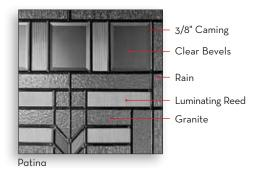
0848 / 2248 / 0848



• Privacy Guide. See pages 4 and 5.

Royston	0836*	2236*	0848	2248	0764*	2264	2208*	2215*	2515
Patina									
NOTE: Transom and custom sidelites are available. Contact your local dealer for more information.									

\*Available with Solution Series frame.



 $<sup>^*</sup>$  Shown in the Plastpro Craftsman 6 panel fiberglass door. Only available in 2/10 & 3/0 x 6/8. Not available in steel. Optional matching Dentil Shelf available.


<sup>\*\*</sup> Shown in the Plastpro Shaker 3 panel fiberglass door. Available in 2/8, 2/10 & 3/0 x 6/8.

# Auburn



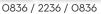






0764 / 2215\*\* / 0764







0764 / 2264 / 0764



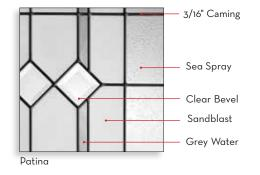
O848 / 2248 / O848 with Transom



Privacy Guide. See pages 4 and 5.

Auburn	0836*	2236*	0848	2248	0764*	2264	2215*	2515	2210C
Patina									

NOTE: Transom and custom sidelites are available. Contact your local dealer for more information. \*Available with Solution Series frame.



 $<sup>^{\</sup>ast}$  Shown in the Plastpro Craftsman 6 panel fiberglass door. Only available in 2/10 & 3/0 x 6/8. Not available in steel. Optional matching Dentil Shelf available.

<sup>\*\*</sup> Shown in the Plastpro Shaker 3 panel fiberglass door. Available in 2/8, 2/10 & 3/0 x 6/8.

# Perimeter



38 TRIMLITE | DOORLITES



 $<sup>^*</sup>$  Shown in the Plastpro Craftsman 6 Panel fiberglass. Only available in 2/10 & 3/0 x 6/8. Not available in steel. Optional matching Dentil Shelf available.

 $<sup>^{**}</sup>$  Shown in the Plastpro Shaker 3 Panel fiberglass door. Available in 2/8, 2/10 & 3/0 x 6/8

# **Pinehurst**





0764 / 2264 / 0764 with Transom




0848 / 2248 / 0848


Castlite

Pinehurst	0848	2248	0764	2064	2264		
Forged Iron	-	-	-	-	-		
NOTE: Transom and custom sidelites are available.  Contact your local dealer for more information.							



• Privacy Guide. See pages 4 and 5.








Mainlites and Sidelites are reversible. Simply rotate the insert to create the look that works for you.

3/8" Round Bar Sandblast



Forged Iron



0848 / 2248





• Privacy Guide. See pages 4 and 5.






2248 / 2248 with Transom

Verona	0848	2248	0764	2264
Forged Iron	•	•	•	•

NOTE: Transom and custom sidelites are available. Contact your local dealer for more information.

# Riverton



2236 / 0836

Riverton	0836*	2236*	0848	2248	0764*	2064	2264	2215*	2515
V-Groove									
NOTE: Transom and cu	ıstom side	elites are n							

2064 or 2264

2248 / 0848

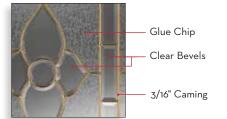
2215\*\*

 $<sup>^{*}</sup>$  Shown in the Plastpro Craftsman 6 panel fiberglass door. Only available in 2/10 & 3/0 x 6/8. Not available in steel. Optional matching Dentil Shelf available.

<sup>\*\*</sup> Shown in the Plastpro Shaker 3 panel fiberglass door. Available in 2/8, 2/10 & 3/0 x 6/8.



\*Shown in Plastpro DRS2O fiberglass door. Only available in  $3/0 \times 6/8$ .



Shown in Brass

PRIVACY

• Privacy Guide. See pages 4 and 5.

Star	0836*	2236*	0848	2248	0764*	1842OV
Brass						
Zinc						

NOTE: Transom and custom sidelites are available. Contact your local dealer for more information. \*Available with Solution Series frame.

### **Retro Series**



## **GLASS SIZES**
























### **GLASS OPTIONS**






Roof Top 8



Sable 8









\* Shown in the Plastpro Craftsman 6 panel fiberglass door. Only available in 2/10 &  $3/0 \times 6/8$ . Not available in steel. \*\* Shown in the Plastpro Shaker 3 panel fiberglass door. Available in 2/8, 2/10 & 3/0 x 6/8.

### **Solution Series**



# Solution Series - Door Design Options



#### PATENTED FRAME DESIGN



#### **PRODUCT FEATURES**

- Available in white or tan
- Shaker style low profile
- · No screws, plugs, or holes
- Textured vertical grain pattern
- Patented frame system
- Connects modern, craftsman, or mid-century architectural styles
- Available in 10 sizes -- 0764, 0806, 0808, 0836, 2203, 2208, 2210, 2215, 2217 and 2236. 2215 size also available with 3-Lite and 6-Lite SDL Bars.

FRAME DETAIL Side Profile




Front Profile



# Solution Series - Size and Glass Options

#### Select from one of our designs, or create your own. (Doors shown are 6/8 in height.)

# **DOORLITE SIZES**



Note: Design layouts for 8/0 doors available. Contact your dealer for more information. \*External bars.

### **GLASS OPTIONS**





# Internal Blinds Between Glass



## **MAINLITES**










2064 or 2264 2080 or 2280 (8ft entry)


## **SIDELITES**













### **BENEFITS**

- Blinds between glass require no dusting
- No exposed cords
- One control system provides raise/lower AND tilt options in one easy operator design
- 12.5mm white slats

# **Venting Doorlites**



# **Venting Doorlites "EZ" Lift**




Our EZ Lift vent incorporates a spring assist, making it very easy to operate. No more bending down. Simply unlock, and adjust.

- All precision injection molded parts
- Spring assist for easy operation
- Maintenance free
- Cam lock for your piece of mind
- Removable screen
- Full half vent for maximum air flow



Locking Latch



Window Handle for Easy Operation









### HALF VENT







2236 Internal Grid\* 12L



2236\* Rain

- All precision injection molded parts
- Ergonomic handle design combines functionality with a modern look
- Reinforced latch system allows for travel free operation
- Removable screen
- \*Note: Contact your dealer for a complete list of grid and glass options available in your area.



### **VENTING EXTENSIONS**

Now you take our standard half vent and make it into a full view insert by adding our unique Venting Extension.



2236 with Extension

- Extensions interlocks with our 2236 creating a full view doorlite
- Venting in middle of door allows for easier operation
- No more damaged screens from pets

# **Venting Doorlite - Options**



We now offer our venting products with a twist...Black exterior and White interior! Our exterior components are not painted. All parts are moulded using 100% black material, ensuring durabitly and performance. Now you can create a more dramatic look, without compromise.



Outside





2064\*/2264\*



2248\*



2236

# Standard Doorlite - One Lites

### **CLEAR ONE LITE**
































2236 One Lite

### Want privacy in your doorlite... Consider these obscure glass options

NOTE: Obscure options are special order. Please contact your dealer for more information.













Rain 9

### TRADITIONAL



















2248 12L White Internal Grid



0836 3L

2236 9L





0764 5L



2215\*\* 3L



2215\*\* 6L

\*\*Shown in the Plastpro Shaker 3 panel fiberglass door. Available in 2/8, 2/10 & 3/0 x 6/8.

#### PRAIRIE



2236 9L



0836 6L



2236 9L



0848 6L



2248 9L



0764 6L



2064 9L



2264 9L

### STANDARD GRIDS

Indicate bar preference when ordering.



5/8" x 1/4" Flat Bar White





#### Need more performance in your doorlite... Consider

#### Cardinal LoE<sup>2</sup>-272 Glass

Available in the clear and white internal grid options, the insulating value of Cardinal's  $Lo\bar{E}^2$ -272 patented coating is nearly double that of an ordinary insulated glass unit. In winter, LoE2-272 reflects heat back into the room. In summer, it rejects the sun's heat and damaging UV rays. The coating is virtually invisible to the eye yet blocks 84% of the sun's harmful ultraviolet rays. In fact, LoĒ<sup>2</sup>-272 is the clearest, highest performing glass you can buy.

Some items are special order. For a complete list of sizes, glass and grid options available in your area, contact your dealer for more information.

#### SPECIAL ORDER GRIDS

Additional grid options available in various colours, sizes and patterns, contact your dealer for more information.



764 / 2064 or 2264 / 764 White Internal Grid

Design your entrance using the following suggestions as your guide. Contact your dealer for more information.

			SIDELITE OPTIONS
DOOR	SIDELITE OPTIONS	DOOR	SIDELITE OPTIONS
O718	O836 O764	2080 or 2280	O880
-		2555 6: 2255	
O836×2	O836 O764	2208 or 2210	O836 O764
	пп		П
2036 or 2236	O836 O764	2215 or 2217	0764
II			
O848x2	O848 O764	2515	0764
2248	O848 O764	O842RD	0764
O764x2	0764	1842OV	0764
2064 or 2264	O764	221OC	O836 O764
O880x2	O880	221OSB	O836 O764

Indicates an 8-foot High Entrance


**RD**: Round Top **OV**: Oval **SB**: Sunburst Top **C**: Camber Top






Our exquisite and stylish Wrought Iron Door Insert Collection is a stunning way to add instant curb appeal to your home.

Venting



Our VWD EZ Lift vent incorporates a spring assist, making it very easy to operate. No more bending down. Simply unlock, and adjust.

- All precision injection molded parts
- Spring assist for easy operation ("EZ" Lift Only)
- Maintenance free
- · Cam lock for your piece of mind
- Removable screen
- · Vented for maximum air flow







2248 Vent

Tilt Down

2064/2264 Vent







· Blinds between glass require no dusting

- No exposed cords child and pet safe
- · Insulating glass unit increases energy efficiency
- · Easy operating design
- Featuring Low E Glass



more than just the sum ver 30 years, For over 30 years,

Vinyl Window Designs (VWD) has maintained its quality standards, competitive pricing and outstanding customer service.

VWD has state of the art door machinery. Our Full House door prep machine automatically cuts the door lite, bore holes, latch prep precisely etc.

The machinery ensures 100% accuracy as there is no shaking, no drilling, no hand saws as the doors are cut automatically.

State-of-the-art Technology











To purchase an entry door or vinyl windows, locate a local Vinyl Window Designs dealer by visiting www.vinylwindowsdesigns.com







VWD reserves the right to limit or extend our offerings and selections. Kindly check with customer service.